# **Israelite Group Insights**



The Israelite Group of Oppenheimer & Co. Inc. 500 W Madison Suite 3800 Chicago, IL 60661 312-360-5624 dan.israelite@opco.com



Happy Halloween! It has been a scary year indeed but brighter days are (hopefully) ahead.

Through all of the noise and volatility in the markets this year, the Dow Jones quietly finished positive each week in the month of October. While that brings some short-term relief, we expect to see continued volatility in the months ahead. Investors seem to be looking for a clearer picture of when the Fed will slow its aggressive monetary tightening before confidently returning to the market for the long term.

We await the Fed's decision this week, but expect another rate hike of 0.75%, bringing the benchmark to 4%. With another expected rate hike in December of 0.50%, it will likely finish the year at 4.50%.

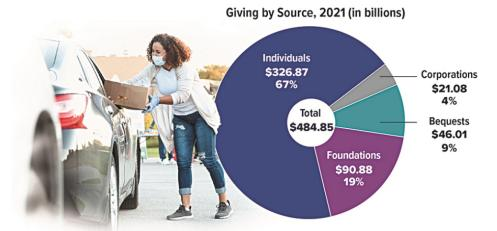
Q3 earnings season is underway and while still early, has exceeded expectations (outside of large tech). We will take any positive news we can find to help fuel the market upwards to end the year.

We thank you for your continued trust and confidence in our team.

The Israelite Group

# **Charitable Giving Remained Flat in 2021**

Americans donated \$484.85 billion to charity in 2021, a 4% increase over 2020's record amount. Adjusted for inflation, however, the growth was a relatively flat -0.7%. For the fourth year in a row, contributions by individuals comprised less than 70% of the total amount. "Megagifts" of \$450 million or more comprised about 5% of the nearly \$327 billion given by individuals.



Source: Giving USA, 2022 (total may not equal 100% due to rounding)

# Sectors: Overweight, Underweight, or Just Right?

The U.S. stock market had a banner year in 2021, with the S&P 500 index up almost 27%. Unfortunately, stocks turned downward on the second trading day of 2022 and kept sliding into a bear market.<sup>1</sup>

Stocks in the S&P 500 are classified by 11 different business sectors, each of which responds differently to economic conditions. For example, the information technology sector was very strong in 2021, rising by 33.4%. But it turned south in 2022 and dropped by 22.6% through August. On the other hand, the energy sector, driven by high oil prices, was up during both periods (see chart).

#### **Index Weighting**

Many broad-based indexes, including the S&P 500, are weighted based on market capitalization — the total value of a company's outstanding stocks. Sectors have different sizes and weighting to begin with, but the weight can change significantly due to performance. The information technology sector, which includes some of America's largest companies, rose from about 20% of S&P 500 capitalization at the end of 2018 to 29% at the end of 2021, increasing its impact on the index when the sector turned downward. The financials sector dropped from 13.3% to 10.7% over the same period, decreasing its impact on the index.2

## Varied Weight and Performance

Sector gain or loss, with percentage of S&P 500 market capitalization

2021 2022 (through August) % of market capitalization (August 2022)



Source: S&P Dow Jones Indices, 2022 (data as of August 31). The S&P 500 is an unmanaged group of securities considered representative of the U.S. stock market in general. The performance of an unmanaged index is not indicative of the performance of any specific investment. Individuals cannot invest directly in an index. Past performance is not a guarantee of future results. Actual results will vary.

This means that even if you invest primarily in broad-based funds, you may be more heavily invested (overweight) or less invested (underweight) in a given sector than you realize. If you own more specific funds or individual stocks, your portfolio could be even more overweighted or underweighted.

Some market sectors — such as health care, consumer staples, and utilities — are considered "defensive" and may be good to hold through a bear market or economic recession because businesses in these sectors tend to remain strong regardless of economic conditions. Others — such as information technology and consumer discretionary — may have more growth potential but are more sensitive to economic conditions. Whether it's appropriate to shift sector allocations in the middle of an economic cycle depends on your individual circumstances and long-term goals.

#### Sector Funds

One way to shift sector weight in your portfolio is by adding one or more sector funds — mutual funds or exchange-traded funds (ETFs) that focus on stocks of companies in a particular industry or sector of the economy. Because these funds are less diversified, they typically carry a higher level of volatility and risk than broad-based funds and should be considered as a complement to a core portfolio of diversified funds rather than a replacement.

Although sector funds offer flexibility in fine-tuning your portfolio, it's important to resist the temptation to chase performance and move assets into "hot" sectors without a more comprehensive strategy. Sector performance is cyclical, and last year's hot sector can easily turn cold, as can be seen in the ups and downs of technology stocks. Also keep in mind that every business cycle is different, and unexpected events can disrupt regular trends.

The return and principal value of all investments, including sector funds, fluctuate with changes in market conditions. Shares, when sold, may be worth more or less than their original cost. Asset allocation and diversification are methods used to help manage investment risk; they do not guarantee a profit or protect against investment loss.

Mutual funds and ETFs are sold by prospectus. Please consider the investment objectives, risks, charges, and expenses carefully before investing. The prospectus, which contains this and other information about the investment company, can be obtained from your financial professional. Be sure to read the prospectus carefully before deciding whether to invest.

- 1) S&P Dow Jones Indices, 2022
- 2) Siblis Research, 2022

## **Year-End 2022 Tax Tips**

Here are some things to consider as you weigh potential tax moves before the end of the year.

#### **Set Aside Time to Plan**

Effective planning requires that you have a good understanding of your current tax situation, as well as a reasonable estimate of how your circumstances might change next year. There's a real opportunity for tax savings if you'll be paying taxes at a lower rate in one year than in the other. However, the window for most tax-saving moves closes on December 31, so don't procrastinate.

#### **Defer Income to Next Year**

Consider opportunities to defer income to 2023, particularly if you think you may be in a lower tax bracket then. For example, you may be able to defer a year-end bonus or delay the collection of business debts, rents, and payments for services in order to postpone payment of tax on the income until next year.

#### **Accelerate Deductions**

Look for opportunities to accelerate deductions into the current tax year. If you itemize deductions, making payments for deductible expenses such as medical expenses, qualifying interest, and state taxes before the end of the year (instead of paying them in early 2023) could make a difference on your 2022 return.

#### **Make Deductible Charitable Contributions**

If you itemize deductions on your federal income tax return, you can generally deduct charitable contributions, but the deduction is limited to 50% (currently increased to 60% for cash contributions to public charities), 30%, or 20% of your adjusted gross income (AGI), depending on the type of property you give and the type of organization to which you contribute. (Excess amounts can be carried over for up to five years.)

### **Increase Withholding**

If it looks as though you're going to owe federal income tax for the year, consider increasing your withholding on Form W-4 for the remainder of the year to cover the shortfall. The biggest advantage in doing so is that withholding is considered as having been paid evenly throughout the year instead of when the dollars are actually taken from your paycheck.

#### **Save More for Retirement**

Deductible contributions to a traditional IRA and pre-tax contributions to an employer-sponsored retirement plan such as a 401(k) can help reduce your 2022 taxable income. If you haven't already contributed up to the maximum amount allowed, consider doing so. For 2022, you can contribute up to \$20,500 to a 401(k) plan (\$27,000 if you're age 50 or older) and up to \$6,000 to traditional and Roth IRAs combined (\$7,000 if you're age 50 or older). The window to make 2022 contributions to an employer plan generally closes at the end of the year, while you have until April 18, 2023, to make 2022 IRA contributions. (Roth contributions are not deductible, but qualified Roth distributions are not taxable.)

#### **Take Any Required Distributions**

If you are age 72 or older, you generally must take required minimum distributions (RMDs) from your traditional IRAs and employer-sponsored retirement plans (an exception may apply if you're still working for the employer sponsoring the plan). Take any distributions by the date required — the end of the year for most individuals. The penalty for failing to do so is substantial: 50% of any amount that you failed to distribute as required. Annual distributions from inherited retirement accounts are generally required by beneficiaries (as well as under the 10-year rule); there are special rules for spouses.

## **Weigh Year-End Investment Moves**

Though you shouldn't let tax considerations drive your investment decisions, it's worth considering the tax implications of any year-end investment moves. For example, if you have realized net capital gains from selling securities at a profit, you might avoid being taxed on some or all of those gains by selling losing positions. Any losses above the amount of your gains can be used to offset up to \$3,000 of ordinary income (\$1,500 if your filing status is married filing separately) or carried forward to reduce your taxes in future years.

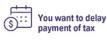
#### More to Consider

Here are some other things to consider as part of your year-end tax review.

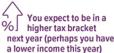
Consider postponing income and/or accelerating deductions if

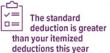
You expect to be in a lower tax bracket next year (perhaps you'll retire next year)

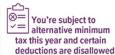
Your itemized deductions are greater than the standard deduction this year



Consider accelerating income and/or postponing deductions if







# Is It Time to Buy an Electric Vehicle?

Record-breaking fuel prices may have you thinking about buying an electric vehicle sooner rather than later. All electric vehicles (EVs) or plug-in electric vehicles (PEVs), as they're also called, run on electric energy stored in a rechargeable battery rather than on fuel. Plug-in hybrid electric vehicles (PHEVs) that can run on either type of power are also popular. The market is evolving quickly: 126 additional hybrid and EV models were introduced between 2020 and 2021, and U.S. sales nearly doubled.<sup>1</sup>

## **Cost and Battery Range**

Saving money at the pump and benefiting the environment will generally cost more upfront, in part because of high battery and production costs. Prices are likely to rise in the short term, too, as demand and raw material costs increase. However, maintenance costs may be lower because EVs have fewer moving parts. And the more you drive, the more your energy savings could add up.

Tax credits or incentives may help offset the cost of purchasing a new electric or hybrid vehicle. Starting in 2023, an updated tax credit of up to \$7,500 will be available for the purchase of new clean vehicles, including some EVs and PHEVs. There is also a new tax credit of up to \$4,000 for some pre-owned EVs purchased from a dealer.

Check on credit availability before you buy, because not all vehicles will qualify, and you may not be eligible to claim the tax credit (income limits apply). Tax credits and other incentives may also be offered at the state or local level. You can find more information about tax credits and incentives at fueleconomy.gov.

A special concern for EV shoppers is battery range. Fortunately, most EVs can easily handle daily driving, with typical driving ranges of 150 to 400 miles on a single charge.<sup>2</sup> Vehicles can charge at home via a standard outlet, but you may opt to pay an electrician to install a high-powered charger to greatly increase charging speed (incentives or rebates may help offset the cost). You'll also want to consider the availability of public charging stations; networks are expanding rapidly, but are still not found everywhere.

#### **Get in Line**

Like their gas-powered counterparts, EVs come in many makes and models, including cars, crossovers, sports utility vehicles, and trucks. To find your favorites, read reviews and test drive if possible. Once you're serious about buying, one way to ensure you're in line to purchase the model you want is to get on a manufacturer's waiting list, though there may be a fee. Wait times will likely fall as more manufacturers ramp up production and new models are introduced. So if you decide not to buy an EV now or can't find one in stock, you should have plenty of opportunity to buy one not too far down the road.

1-2) U.S. Department of Energy, 2022

The content herein should not be construed as an offer to sell or the solicitation of an offer to buy any security. The information enclosed herewith has been obtained from outside sources and is not the product of Oppenheimer & Co. Inc. ("Oppenheimer") or its affiliates. Oppenheimer has not verified the information and does not guarantee its accuracy or completeness. Additional information is available upon request. Oppenheimer, nor any of its employees or affiliates, does not provide legal or tax advice. However, your Oppenheimer Financial Advisor will work with clients, their attorneys and their tax professionals to help ensure all of their needs are met and properly executed. Oppenheimer & Co. Inc. Transacts Business on all Principal Exchanges and is a member of SIPC.